



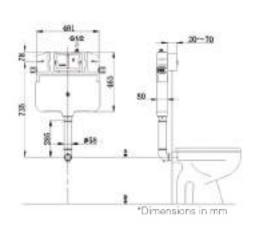
For the first time ever, Hafele introduces a unique solution for WC units in the form of concealed water cistern that not only provides international functionality but also enables flexible and space-saving design possibilities within contemporary bathrooms. The entire cistern is ably concealed behind one of the lavatory walls with only a Flush (or actuator) plate visible on the front - thus keeping the modern and elegant look of a bathroom intact. The available space above the WC unit can be used to create artistic wall renditions that complement the overall design of the bathroom.





PNEUMATIC CONCEALED CISTERNS





Pneumatic Concealed Cistern Article No: 588.73.911

Features:

- Dual Induction Technology (separate air chambers for Half and Full flush).
- Remote flush plate installation option (Flexibility of 2 meter).
- Thinnest design (80mm thickness).
- Long service life Tested for more than 2,00,000 cycles.
- Top quality tank material (Grade 16 HDPE).
- Practically Noiseless refilling (European Certification).
- 6L/3L adjustable flush volumes.
- In-built Stainless steel filter to block debris from entering the tank.

Scope of delivery:

- Cistern
- Protection box for installation (Extension box)
- Flush pipe



Luxe - P01 Article No : 588.73.580



Luxe - P02 Article No : 588.73.563



Top Quality Material



Smoothest

Operation

Water Saving

Technology



Operation

Extremely Intel Water Low Noise Filter

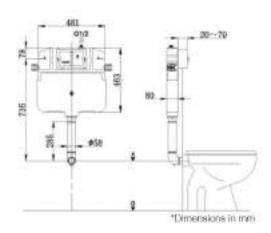


Luxe - P03 Article No : 588.73.582



MECHANICAL CONCEALED CISTERNS





Mechanical Concealed Cistern Article No: 588.73.910

Features:

- Thinnest design (80mm thickness), best suited to Indian Households.
- Long service life Tested for more than 2,00,000 cycles.
- · Smooth operation, powerful flushing.
- Top quality tank material (Grade 16 HDPE).
- Practically Noiseless refilling (European Certification).
- 6L/3L adjustable flush volumes.
- Simple installation. Easy, hassle-free maintenance.
- In-built Stainless steel filter to block debris from entering the tank.

Scope of delivery:

- Cistern
- Protection box for installation (Extension box)
- Flush pipe



Top Quality Material



Smoothest Operation



Water Saving Technology



Extremely Low Noise Operation



Inlet Water Filter



Elegant - M01 Article No: 588.73.500



Elegant - M02 Article No : 588.73.501



Luxe - M01 Article No : 588.73.540

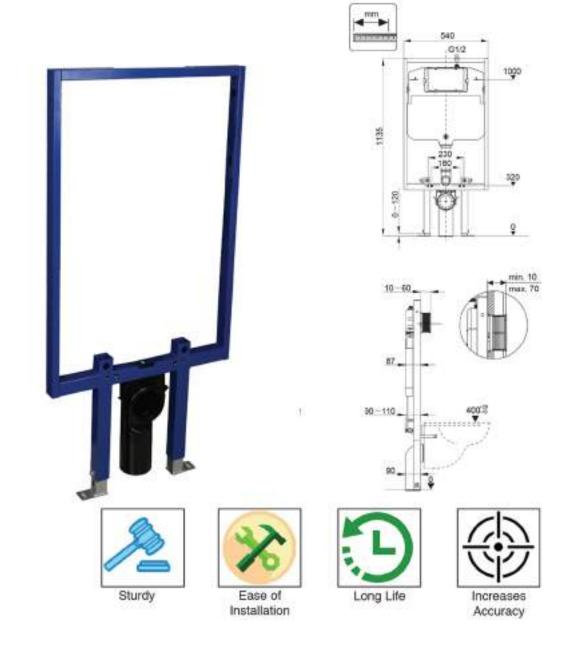


Luxe - M02 Article No : 588.73.523



Luxe - M03 Article No : 588.73.542





Cistern Full Frame Article No: 588.73.989

FEATURES:

- Compatible with both Häfele Concealed Cisterns Mechanical and Pneumatic Front actuation
- Easy to install on Dry or solid walls
- Increases accuracy and alignment while installation of Wall Hung toilet
- Tested as per AFNOR Certification Number NF017 for 400 Kg of load bearing capacity
- Powder coated frame ensures superior quality and long life
- Flexibility to adjust the wall hung centre distance between 180 mm & 230 mm
- Frame supplied with WC connection set, M12 fixation rods for wall hung toilets and discharge bend